Tuas Limited

FY24 Results Presentation (1 August 2023 to 31 July 2024)

24 September 2024



Agenda

- 1. Financials
- 2. Business Updates
- 3. Outlook
- 4. Q&A

N.B.: All reported numbers are in Singapore Dollars.



Tuas Group Financial Results

(in S\$'M)	FY22	FY23	FY24
Revenue	57.4	86.1	117.1
EBITDA	15.5	31.1	49.7
NPAT	(26.7)	(15.3)	(4.4)

- Continued strong improvement in key financial metrics.
- Achieved EBITDA of \$49.7M.



Key Financial Metrics

Revenue Performance

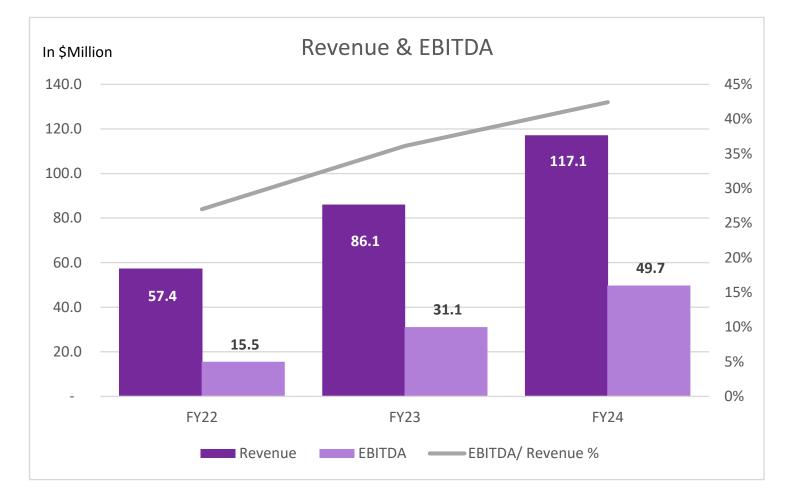
- 36% revenue increase over FY23 driven by growing subscriber base
- 60% EBITDA increase over FY23
- EBITDA margin of 42% compared to 36% in FY23

Mobile ARPU

• YoY increase from \$9.37 to \$9.68.

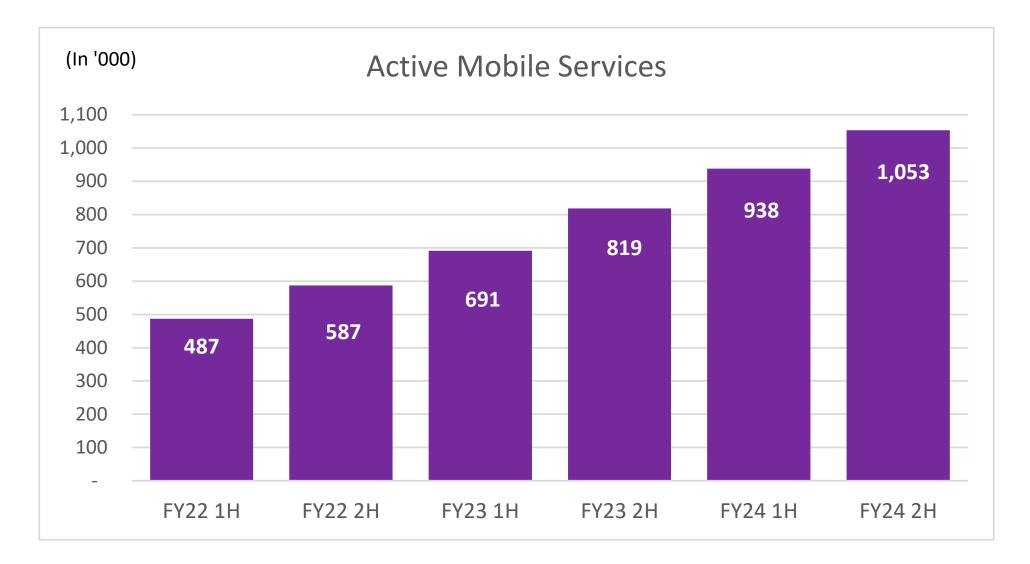
Drivers

 Increased subscribers and an expanded plan mix that caters to an array of customers' needs.





Subscriber Growth



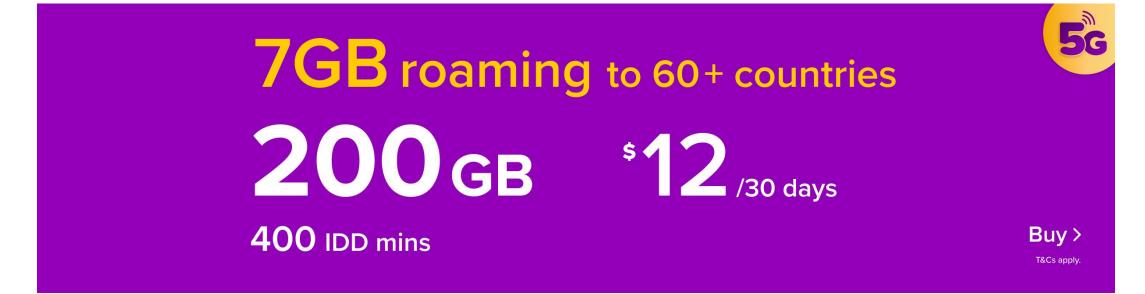
Cash Flow

From 1 August 2023 to 31 July 2024	S'000
Cash and Term Deposits at 31 July 2023	44,002
Cash receipts from customers	124,521
Cash paid to suppliers and employees	(66,067)
Interest Received	1,575
Tax Paid	(35)
Net cash from operating activities	59,994
Acquisition of Plant & Equipment	(45,812)
Acquisition Intangible Assets	(2,180)
Net Cash used in investing activities	(47,992)
Lease Liabilities and Finance Cost paid	(587)
Net Cash used in financing activities	(587)
Effect of exchange rate fluctuation	(84)
Cash and Term Deposits at 31 July 2024	55,333

• Positive cashflow milestone achieved for FY24



Mobile Updates



- Increased focus on driving value at every price point.
- Continued network CAPEX investments to support subscriber growth and expand 5G coverage.
- Recent regulatory decision to allow 5G on 900MHz band in addition to existing 4G deployment.



Fibre Broadband



- Now accepting 10Gbps orders island-wide for all Central Offices serving up to 1.6M residential homes
- More than 4,000 subscribers as at end FY24.
- Strong consumer interest.



FY25 Outlook

- Continued push for more broad-based mobile subscriber growth.
- Mobile and broadband CAPEX guidance of \$45m to \$55m.
- Targeting to achieve full year positive NPAT.
- Focus on growing 10Gbps residential fibre broadband momentum.

This presentation contains certain forward-looking and unaudited information.

Such information is based on estimates and assumptions that, whilst considered reasonable by the company, are subject to risks and uncertainties. Actual results and achievements could be significantly different from those expressed in or implied by this information.



Q&A